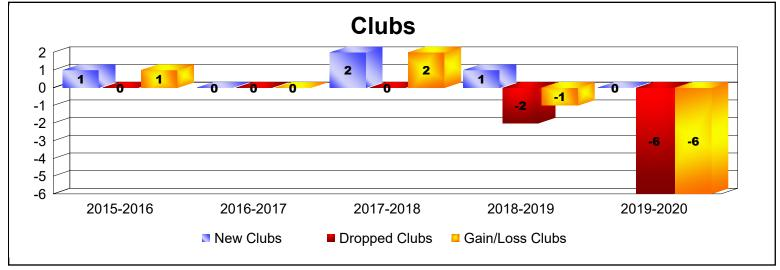
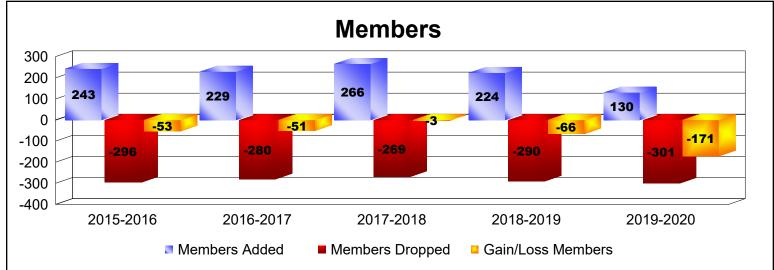
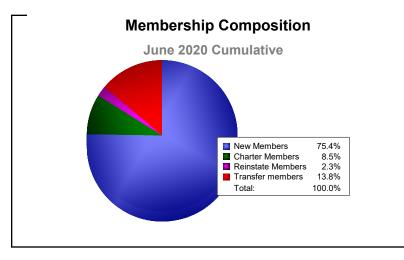
District 24 I

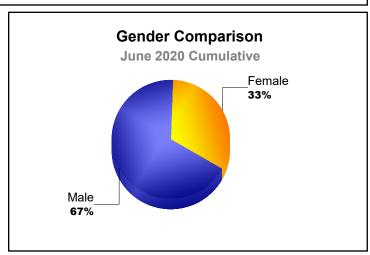
As of June 2020 Cumulative

Year	New Clubs	Dropped Clubs	Gain/ Loss Clubs	New Members	Charter Members	Reinstate Members	Transfer Members	Total Member Added	Total Members Dropped	Gain/ Loss Members
2015-2016	1	0	1	197	26	4	16	243	-296	-53
2016-2017	0	0	0	197	0	3	29	229	-280	-51
2017-2018	2	0	2	184	58	14	10	266	-269	-3
2018-2019	1	-2	-1	169	32	5	18	224	-290	-66
2019-2020	0	-6	-6	98	11	3	18	130	-301	-171
Average	1	-2	-1	169	25	6	18	218	-287	-69









MBR0065 Page 1 of 1 7/7/2020 3:46:30AM